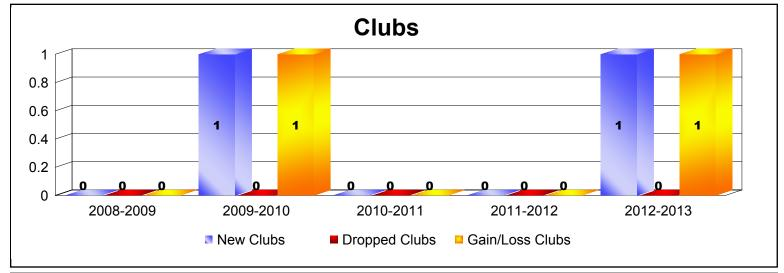
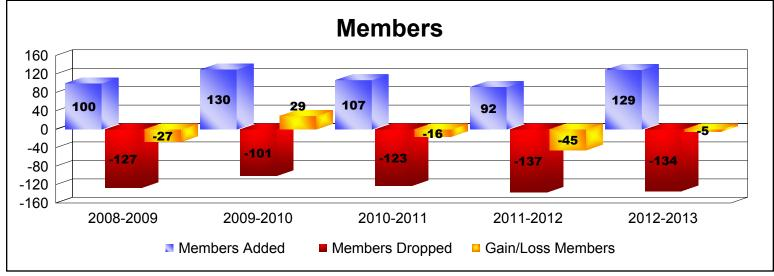
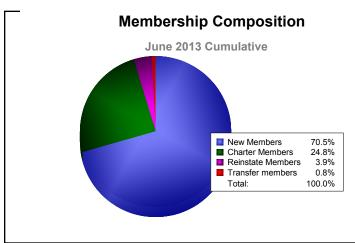
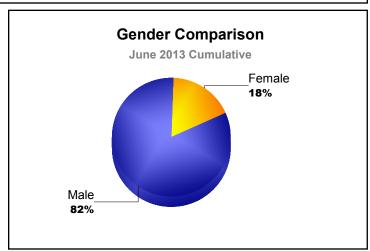
District 9 NE As of June 2013 Cumulative

Year	New Clubs	Dropped Clubs	Gain/ Loss Clubs	New Members	Charter Members	Reinstate Members	Transfer Members	Total Member Added	Total Members Dropped	Gain/ Loss Members
2008-2009	0	0	0	95	0	0	5	100	-127	-27
2009-2010	1	0	1	103	21	2	4	130	-101	29
2010-2011	0	0	0	97	0	4	6	107	-123	-16
2011-2012	0	0	0	84	0	3	5	92	-137	-45
2012-2013	1	0	1	91	32	5	1	129	-134	-5
Average	0	0	0	94	11	3	4	112	-124	-13









MBR0065 Page 1 of 1 9/12/2013 11:21:26AM